
## Time Task Cards



Which is closest to the time shown on this clock?





Α.

B.

Which clock below shows the time 8:35?

C.

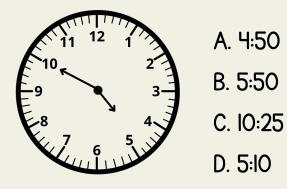
D.








Which is closest to the time shown on this clock?





Chase began his homework at the time shown on the clock below.



He finished his homework 2 hours later. At what time did Chase finish his homework?



Anna went to work for 5 hours. How many minutes are equivalent to 5 hours?

A. 300B. 500C. 5D. 30



When Mario got home from school, he watched TV for 45 minutes. Mario started watching TV at 3:30. What time did he finish watching TV?

A. 4:45 B. 3:45 C.	2:45 D. 4:15
--------------------	--------------



Which is closest to the time shown on this clock?



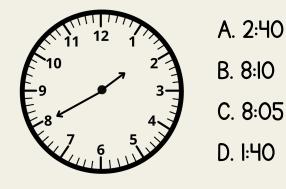


The school day is 7 hours and 30 minutes long, if school starts at 7:25am, what time does school end?

> A. 7:55am B. 7:55pm C. 2:55pm D. 2:30pm



Which is closest to the time shown on this clock?





Skye went to her friend's house at 4:45. She left at 6:10. How long was Skye at her friend's house?

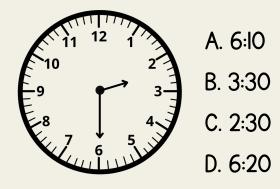
A. I hour 25 minutes

B. 2 hours

- C. I hour 30 minutes
- D. I hour 15 minutes



Which is closest to the time shown on this clock?





Joe did yard work for 3 hours. How many minutes are equivalent to 3 hours?

A.	180
B.	300
C.	90
D.	18



Ms. Smith's class began Math at the time shown on the clock below.



The class finished Math I hour and 25 minutes later. What time did they finish Math?



Jane went to Chick-fil-A for dinner at 6:00PM. She left Chick-fil-A at 6:32PM. How long was Jane at Chickfil-A?



1	2	3	4	5
6	7	8	9	10
11	12	13	14	15